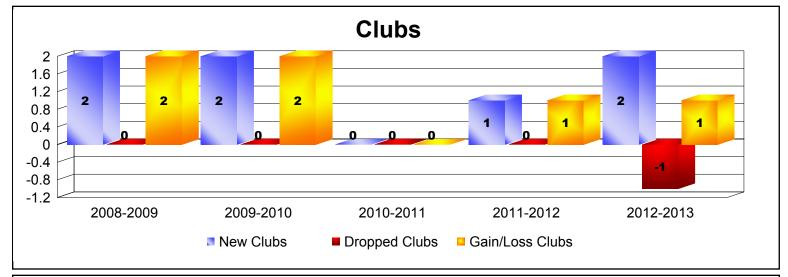
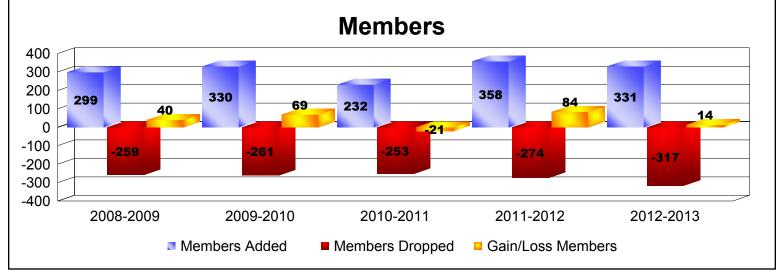
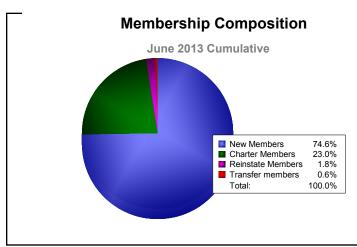
District 354 G

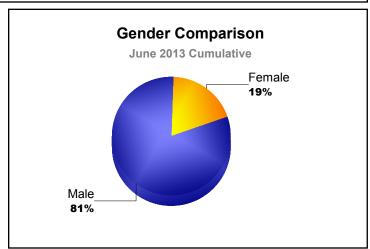
As of June 2013 Cumulative

Year	New Clubs	Dropped Clubs	Gain/ Loss Clubs	New Members	Charter Members	Reinstate Members	Transfer Members	Total Member Added	Total Members Dropped	Gain/ Loss Members
2008-2009	2	0	2	230	62	3	4	299	-259	40
2009-2010	2	0	2	248	77	2	3	330	-261	69
2010-2011	0	0	0	218	3	7	4	232	-253	-21
2011-2012	1	0	1	307	33	15	3	358	-274	84
2012-2013	2	-1	1	247	76	6	2	331	-317	14
Average	1	0	1	250	50	7	3	310	-273	37









MBR0065 Page 1 of 1 9/12/2013 11:20:21AM